# Analyzing citizen participation and engagement in European smart cities María E. Cortés-Cediel, Iván Cantador and Manuel Pedro Rodríguez Bolívar

#### **Abstract**

With the advent of smart cities, governance has been placed at the core of the debate on how to create public value and achieve a high quality of life in urban environments. In particular, given that public value is rooted in democratic theory and new technologies that promote networking spaces have emerged, citizen participation represents one of the principal instruments to make government open and close to the citizenry needs. Participation in urban governance has undergone a great development: from the first postmodernist ideals of countering expert dominance to today's focus on learning and social innovation, where citizen participation is conceptualized as co-creation and co-production. Despite this development, there is a lack of research to know how this new governance context is taking place in the smart city arena. Addressing this situation, in this paper we present an exhaustive survey of the research literature and a deep overview of the experience in participative initiatives followed by smart cities in Europe. Through an analysis of 149 smart city initiatives from 76 European cities, we provide interesting insights about how participatory models have been introduced in the different areas or dimensions of the cities, how citizen engagement is promoted in smart city initiatives, and whether the so-called creative smart cities are those with a higher number of projects governed in a participatory way.

## Keywords

citizen participation, citizen engagement, smart cities, creative cities, EUROCITIES network

## Introduction

Proponents and opponents of smart cities (SCs) have offered several arguments to promote or to reject the idea of these cities. While some of them indicate that "making cities smarter can help

optimize resource and infrastructure utilization toward increased sustainability" (Santana et al., 2018), others point out that SCs have provoked bad consequences in the city concept mainly based on a technological determinism of the city (Calzada & Cobo, 2015). In any case, the rise of the information and communication technologies (ICTs) has contributed to the proliferation and development of new ways of understanding public management (Stoker, 2006; Anttiroiko, 2016). Specifically, they have encouraged the emergence of concepts such as e-government, which has not only allowed governments to provide more efficient and effective services to citizens (Singh 2015; Meijer, 2016), but also have contributed to the transparency and accountability of the administration (Bonsón et al., 2012; Simonofski et al., 2017).

Moreover, authors such as Lawson-Body et al. (2014) have highlighted the fact that e-government has a close relationship with e-participation and e-democracy, since citizens are transformed from passive subjects in decision making to active actors that influence in the government decisions, and demand more participatory, transparent and accountable processes (Pratchett, 1999; Stoker, 2006; Dimitriu, 2008; Bonsón et al., 2012). As stated by Stoker (2006), this has not only had implications on the understanding of the nature of public services, but also on the democratic theory. Opening the management of resources to the participation of different stakeholders makes the decision making an exchange process between governing and governed actors, which really considers the experience and real interests of all involved actors. Government thus goes from being the only actor exercising public competencies to being a coordinator among numerous actors (Bovaird, 2007, Andrés & Bonivento, 2009).

On the other hand, the SC models, characterized by human and technological infrastructures (Nam & Pardo, 2011, Oliveira & Campolargo, 2014, William et al., 2018), have not only been optimal for the implementation of e-services and e-government strategies (Dameri and Benevolo, 2016), but also for the promotion of new and innovative forms of governance based on the concept of network governance (Rodríguez Bolívar, 2015a),), and increasing the democratic participation of people in city

government to obtain higher consensus and a better quality of life in a social sense (Dameri, 2014). In fact, civic participation is the principal way of transforming government to make it open and close to the citizenry needs, and is one of the main objectives to reach within the context of the SC movement (Rodríguez Bolívar, 2016).

To achieve this aim, new technologies are required to give citizens an opportunity to actively participate in public decisions (Linders, 2012; Rodríguez Bolívar, 2018a, 2018b). It has made local governments to become key actors in the use of those technologies for creating an interactive-, participatory- and information-based urban environment with the ultimate aim at producing increasing wealth and public value, achieving a higher quality of life for citizens (Castelnovo et al., 2015).

Thus, as cities become fertile grounds for embedded new technologies and services, the concept of participation in urban governance has suffered a great development: from the early postmodernist ideals of countering expert dominance to today's focus on learning and social innovation, in which participation is conceptualized as co-creation and co-production (Bovaird, 2007; Lund, 2018). This way, public value creation can be pictured in terms of an open system in which inputs are converted, through activities and processes, into outputs and outcomes, with the active help of co-producers and partner organizations (Bennington, 2011).

Nonetheless, although the main challenge in SCs lies in citizen engagement on public decisions (Hemment & Townsend, 2013; Boukhris et al., 2016), the increase in the use of algorithms that drive networked technologies and the no ambition of considering citizens' input (Kingston, 2002), among other reasons, are limiting the role of e-participation, and are moderating its implication in the democratic process of SCs (Yan et al., 2013).

In addition, in order to participate effectively, citizens need those city governments to put available platforms, applications and tools not only to promote an informed citizenry (Zheng et al., 2014), but also to improve citizen participation by offering debate and discussion on important issues of public concern, implement public policies, and provide public sector services (Giffinger et al., 2007).

Despite the previous issues, there is a lack of research to know how this new governance context is being included in the SCs framework. Thus, in this paper we aim to present insights into how participative models of governance are taking place in the smart city arena. This way, we undertake not only a profound literature search, but also a deep overview of the experience in participation models followed by SCs that are members of the EUROCITIES network with the aim of having a great picture of how these participative models (if any) have been introduced in different areas or dimensions of the cities.

The EUROCITIES network is composed of the elected local and municipal governments of major European cities, and aims to provide a strong operational framework for building creative citizenship (EUROCITIES, 2016). It is expected that EUROCITIES SCs with more emphasis on embracing and widening citizens' participation with innovative methods into the city management are those with more citizen participation practices. This way, our paper also explores whether the so-called "creative SCs" have higher number of smart projects governed in a participatory way.

The remainder of this paper is organized as follows. The next section deals with the topic of citizen participation in SCs, and motivates and supports our research questions. Then, an empirical research is performed in prior literature on SCs and on SC initiatives included in the EUROCITIES network (especially in its working group of "creative citizenship"), seeking to collect information about stories of SCs regarding the introduction of participative models of governance in smart projects (prior research), and to know the experiences of member cities of EUROCITIES network (and in the SCs included in the "creative citizenship" working group) about the use of participative governance models in city management. Then, conclusions and discussions bring the paper to an end.

## Citizen Participation in Smart Cities. Research questions

The SCs have put ICTs to the forefront emphasizing not only the technology itself, but also its role in human and social capital (Barsi, 2018). It redefines the concept of creation of public value in these

urban environments as a strategic approach to public management based on the promotion of networked governance with the aim at improving the quality of life of the city's residents (Rodríguez Bolívar, 2019a). Under this framework, solving societal problems is a managerial question of organizing strong collaborations between government and other stakeholders (Torfing, 2012); therefore, it revolves around processes of deliberation and ongoing dialogue between institutions and the public that they serve (Albert & Passmore, 2008).

This way, based on the post-material position combined with a technocratic perspective on good governance, instances of new governance models have been a particular focus of scholarly attention into this new urban environment, since public values in SCs are produced through innovative collaboration (Meijer & Rodríguez Bolívar, 2016). This situates public organizations in a wider network of stakeholders who have to be involved in the public value creation (Williams & Shearer, 2011; Moore, 2013), in which the use of smart solutions becomes the main goal for improving the quality of life (Bătăgan, 2011).

As a result, new forms of city management relied on sophisticated ICTs have taken place with the aim at working with civil societies in order to co-create solutions to local challenges (European Parliament, 2014; Centre for Cities, 2014). Within the broad range of such 'democratic innovations,' participatory governance has been defined as processes and structures of public decision-making that involve actors who are not normally charged with decision-making (Newig et al., 2017) and, according to SC practitioners, should complement, but not replace, traditional institutions of democracy (Rodríguez Bolívar, 2019b).

Nonetheless, in order to create public value in SCs, local governments should advance to a higher transformative level of governance that has been called smart urban collaboration (Meijer & Rodríguez Bolívar, 2016) and puts emphasis on the organizational process, not on the outcomes to be achieved. This involves the introduction of governance models that enable citizens to be fully involved in the public sector management, and the need to plug stakeholders in by setting up a new,

complex, multi-stakeholder, city urbanity as a way to transit towards real smartness in cities (Calzada, 2016). In fact, a SC by nature requires people's participation and engagement in city management and governance (Chourabi et al., 2012). Therefore, the first research question of this paper is:

*RQ1: How, if any, has citizen participation been conducted in smart city initiatives?* 

The scientific debate on citizen participation in SCs has been focused on moving from the technocratic determinism of the smart city towards the involvement of citizens into governance models (Rodríguez Bolívar, 2018c), transforming SCs into "cognitive cities" (Wilke & Portmann, 2016). These urban environments, characterized by high information connectivity and high social connectivity furthering collaborative and increased democratic participation, have been defined as complex due to the no optimal solution to govern the city, since a satisficing solution will need to be explicitly or implicitly negotiated among stakeholders (Mostashari & Sussman, 2009).

In recent years, citizens are therefore changing their role in SCs from data-providers to decision-makers (Calzada, 2018), and are often resisting technocratic determinism of the SCs, taking up the challenge of understanding and mastering low cost, community-driven and local innovative efforts (Calzada & Cobo, 2015). However, with the proliferation of networked sensing and digital infrastructures into urban life, there are concerns that urban citizenship in SCs will be subject to inequalities in terms of access, representation, participation, and ownership (Heitlinger & Comber, 2018).

Indeed, when e-participation exists in SCs, it is usually not very robust and tends to focus on service delivery rather than public consultation and policy making (Cropf & Benton, 2019). This way, to encourage municipalities to foster e-participation, it is necessary to provide citizens with the ability to contribute detailed information efficiently using a wide range of interoperable devices and protocols (Patsakis et al., 2015).

Also, recent research has put emphasis on the difficulty to evaluate e-participation (Primus et al., 2018), because there is little understanding of what works and what does not (Smith, Macintosh, &

Millard, 2011). Citizen satisfaction with the use of e-participation and e-government systems has been proven to improve the trust in government (Bélanguer & Carter, 2008), and to have a direct influence on the citizens' adoption and use of the systems (Zolotov et al., 2018).

In addition, what has been neglected until now is the functioning and evaluation of citizen participation in SCs, the criteria by which the democratic quality of various instances of participatory governance can be assessed (Newton & Geissel, 2012), and, its contribution to the quality of life into the urban environment. Therefore, the second research question of this paper is derived:

*RQ2:* To what extent citizen engagement is promoted and evaluated in smart city initiatives?

Based on citizen involvement in SCs, individuals are enabled to engage and to act, alone or with others, in new and creative endeavors made possible and enhanced through technological innovation. This is considered more important than obtaining specific innovation results (Gascó, 2017), and allow citizens to generate public value by co-creating public services and increasing quality of life (Rodríguez Bolívar, 2018b).

Under this context, the concept of creative citizenship arises as a way of dealing imaginatively and collectively with complex issues in the urban environment using technological innovation and communal interaction (Lee, 2015). Creative citizenship in SCs is focused on participation in decision making in all aspects of life, and is therefore intimately associated with inter-action, co-creation and is inherently relational, having the capacity to build and support community (Lee, 2015). Nonetheless, citizens will only be willing to get involved in implementing new insights and solutions if their voices have been heard during the development stage (Kresin, 2017). Therefore, our third research question is:

*RQ3:* Are the creative cities those that most promote citizen participation and engagement?

### **Empirical research**

Sample selection

To achieve the aim of this paper, we have used two collection methods. On the one hand, we have performed a deep literature review to capture all the published research literature on participative SCs initiatives in Europe. On the other hand, we have analyzed the e-participation experiences reported in the EUROCITIES network. Both methods have allowed us to provide a general overview of the topic, and have data for undertaking a comparison between the issues addressed by researchers and those implemented by local governments. Next, we describe such methods; a brief scheme of them is shown in Figure 1.

## [Figure 1]

## Citizen participation in the smart city research literature

To collect the surveyed research papers, we first launched a formal query to the ISI Web of Knowledge [https://www.webofknowledge.com] (WOK) and Elsevier Scopus [https://www.scopus.com] (SCO) digital libraries, which index publications of major journals and conferences in many academic disciplines. For both cases, the query was defined as the intersection (i.e., the AND Boolean operation) between two specific queries: retrieving published papers about citizen participation, and retrieving published papers about smart cities.

More specifically, the first query was defined to retrieve those papers whose titles or abstracts contain any of the keywords shown in Table 1, enumerated by means of the OR Boolean operator. In the keywords, the asterisk \* refers to the regular expression symbol that can be replaced by none or any combination of characters; hence, for example, citizen\* would include terms such as citizen, citizens, citizens's, citizens' and citizenship. The keywords with a hyphen were also considered without it, e.g., co-participation and coparticipation.

## [Table 1]

The second query, much simpler, was defined to retrieve those papers whose titles or abstracts contain the keyword smart cit\*.

The selection of the above keywords was done carefully after reading leading papers in citizen

participation and observing key terms with which retrieving the maximum number of relevant papers and the minimum number of non-relevant papers. For instance, using the keyword participation alone was discarded since it is associated to a very large number of papers describing participation phenomena in a variety of smart city contexts, such as communication protocols between technological systems and collaboration models for government and business actors.

In addition to the WOK and SCO digital libraries, we also considered the version 14.5 of the Digital Government Reference Library (DGRL) database, created by the University of Washington (headed by Prof. Hans Jochen Scholl), which is composed of 11,211 bibliographic entries of papers published from 1981 to 2018. In this case, we executed the formal query explained above by means of a computer program for literature search designed by the authors, which automatically searched for the considered keywords in the title and abstract fields of the database entries.

Executing the queries at the end of December 2018, and considering only papers written in English, the number of initially retrieved documents were 208, 272 and 53 from WOK, SCO and DGRL repositories, respectively. Merging the three lists of results, we obtained a final set of 430 unique papers, dating from 1981 to 2018 (there were no papers about smart city and citizen participation previous to 2011).

Afterwards, by means of a thorough inspection of the abstracts of such papers, we selected a subset of the papers for potential investigation according to our research goals. In particular, we considered those papers mentioning participation processes followed in SC initiatives of European cities. Finally, after reviewing the contents of the selected papers and, if needed, accessing external information about the participation conducted in the initiatives, we only found 34 papers valid for our analysis. These papers present 56 initiatives implemented in 29 cities from 16 countries, resulting in a total of 65 analysis cases.

Citizen participation in the case studies of EUROCITIES network

The EUROCITIES network was founded in 1986 aimed to put the economic, political and social

development of cities onto the European agenda. As far of December 2018, the network is formed by over 140 members, among them 115 are cities with populations of at least 250,000 inhabitants. Its website [http://www.eurocities.eu] provides detailed information about a variety of issues in the member cities, such as projects, events, news, publications and case studies, associated to working groups in 8 forums: cooperation, culture, economy, environment, knowledge society, mobility, social affairs, and urban governance.

From all the available information, we focused on the reported case studies. In particular, we used another computer program for empirical cases, especially designed by the authors to automatically download and process all their corresponding web pages. Hence, for each case study, we captured its name, description, publication date, forums and related issues.

Then, as done with the DGRL database, we used the computer program for literature search to run the query presented in the previous subsection, and select the case studies whose names or descriptions contained the keywords of the query presented in the previous subsection. From a total of 285 case studies, 86 satisfied the query. Finally, according to our research questions and goals, 64 were selected for our analysis. Addressing 93 initiatives, such studies resulted in a total of 112 analysis cases implemented in 62 cities from 20 countries.

#### Considered cities

Our sample selection involves a total of 76 European cities; 14 of these cities have initiatives only reported in the research literature, other 47 cities have initiatives disclosed directly in the EUROCITIES network website, and the remainder 15 cities have initiatives reported in both the literature and EUROCITIES network website. Figure 2 visualizes all these cities in a map. Details about the initiatives are given in the Appendices of this paper.

## [Figure 2]

## Methodology of research

Conducting a thoroughly survey of the research literature and EUROCITIES network sample selected

for investigation, we finally identified a total of 149 SC initiatives for which enough information was publicly available to address our research questions (see Figure 1). We note that a significant amount of the surveyed research papers and EUROCITIES network web pages referred to several initiatives, and in many cases, we had to access the initiatives websites and reports to acquire the needed information.

More specifically, we established five variables to analyze, and collected their particular values for each of the initiatives; we discarded those initiatives for which we could not find the variables values. The first variable is the time context, specifically the initiatives year. This variable has a different meaning depending on whether the target initiative was presented in a research paper or was described in EUROCITIES network. For the research literature cases, the variable is associated to the implementation year of an initiative if it is given in the paper, or to the publication year of the paper, otherwise, understanding it presents an initiative that is ongoing at the time of publication. For the EUROCITIES network cases, in contrast, the variable refers to the year the initiative started.

The second variable of our study is the dimension from those of the six dimension model defined by Giffinger et al. (2007). The dimensions characterize SCs and are related to traditional and neoclassical theories of urban growth and development: *Smart economy, Smart environment, Smart mobility, Smart governance, Smart living,* and *Smart people*. Smart economy (ECO) entails all the actions that can be performed in a city under an economic innovation and productivity perspective. Smart environment (ENV) refers to actions to enable a sustainable management of natural resources in a city. The Smart mobility (MOB) dimension involves actions aimed to achieve a sustainable management of traffic and transport in a city, as well as to increase the accessibility to public spaces. Smart governance (GOV) includes all the actions related to the governance models followed between the city actors. Smart living (LIV) gathers all the actions targeted to citizen needs, such as health, security, education, culture and leisure. Finally, the Smart people (PEO) dimension refers to actions addressing social issues, such as building an inclusive and participative society.

For the third variable, we considered the model proposed by the OECD (2001) on different levels of interaction between citizens and government to develop our own participatory model. In that model, participation is understood as a participatory spectrum in which the role played by citizens regarding a city issue or initiative may range from just recipients of information (*information level*) to decision makers (*collaboration or participation level*), going through an intermediate level in which citizens are consulted but final decisions are taken by the government (*discussion level*) or they formally express interests and requests (*petition level*).

The fourth variable deals with the way stakeholders –mainly citizens– access, take part, and contribute to the initiatives. Specifically, we consider that an initiative can have an *open* or a *selected* (restricted) participation, according to whether participation in the initiatives is open to all citizens, or if, on the contrary, it is restricted to certain (selected) stakeholders for which the initiative is targeted (Fung, 2006).

Finally, the fifth variable is the tools of participation, that is, the mechanisms and instruments used in the participation processes of the analyzed SC initiatives. The tools can be of different forms, varying from traditional participation mechanisms, such as public hearings, community and neighborhood meetings, working groups, and cultural events, to digital tools, such as ad hoc e-participation platforms, social media, living labs, and Open Data.

In Appendices A and B, we present tables that show the values of the analyzed variables in this study for all the initiatives. In the next section, we analyze the data of such tables, crossing information inferred from the variables.

## Analysis of results

RQ1: How, if any, has citizen participation been conducted in smart city initiatives?

To address this question, we first analyze whether there is a trend on considering citizen participation in SC initiatives or, in contrast, it is an issue that had certain popularity and is progressively losing interest. Figure 3 shows the cumulative distribution in time of the SC initiatives surveyed from the

research literature and EUROCITIES network, respectively. For each year, the figure shows the number of initiatives addressing each of the 6 considered SC dimensions. For clarity and comparison purposes, we only consider the initiatives dated in the last 7 years, from 2012 to 2018. The figure covers all the analyzed research papers, but does not include 30 EUROCITIES network case studies dated before 2012.

In both the research literature and EUROCITIES network, we can observe that there is an increasing interest for SC projects involving some kind of citizen participation. We can also see that addressing citizen participation in SCs has started to be investigated quite late with respect the implementation of SC initiatives in Europe; as shown in Figure 3, it is in 2015 when the number of research papers per year begins to be relatively significant and is increasing meaningfully every year. Hence, it seems that citizen participation is a recent research topic of interest, and is expected to gain momentum in the near future.

The figure also shows the SC dimensions in which citizen participation has received more/less attention. As can be seen, *Smart governance* is the most frequent dimension addressed by the initiatives. This was expected since, as explained above, the initiatives were obtained from bibliographic libraries and EUROCITIES network by means of keyword-based queries related to citizen participation (see Table 1). In particular, we obtained numerous examples of initiatives related to participatory budgeting and open government initiatives. Interestingly, we observe that *Smart environment* is a principal dimension of many initiatives from both research papers and EUROCITIES case studies, and is receiving an increasing interest in the last years. Specifically, most of these initiatives are aimed at influencing citizens to change their behavior to a more sustainable one. In EUROCITIES network, we also observe a relatively higher attention to *Smart living* and *Smart people* initiatives. In the opposite side of the spectrum, we note that *Smart economy* and *Smart mobility* are the dimensions with less attention in terms of citizen participation, in both the research literature and EUROCITIES network. This leads us to believe that there are decision-making areas where issues to

be decided are not left to citizens, but to policy makers.

## [Figure 3]

In Table 2, we show the smart dimension co-occurrences, i.e., the initiatives addressing (at least) two dimensions. The table gives two co-occurrence matrices: one (on the left) associated to the research literature initiatives, and another (on the right) associated to the EUROCITIES network case studies. The values in the diagonals of the matrices represent the total numbers of initiatives addressing (at least) each dimension. As observed previously in the analysis of Figure 3, apart from *Smart governance* (29 initiatives), which appears in many of the surveyed participative initiatives, *Smart Environment* is the second dimension most addressed in the research literature (19 initiatives), and *Smart Living, Smart Governance* and *Smart People* are the dimensions with highest interest in EUROCITIES network (32, 34 and 37 initiatives, respectively).

Analyzing the remainder values of the matrices, in the literature, we observe that a relatively high number of SC initiatives about environmental issues also address governance aspects –5 initiatives; e.g., (Anttiroiko, 2016; Ielite, 2015). In these initiatives, citizens not only make decisions about environmental issues, but also promote actions in a bottom-up fashion. In EUROCITIES network, in contrast, the emphasis on *Smart living* and *Smart people* actions is augmented by the fact that issues from the two dimensions are addressed together by a significant amount of initiatives –15 initiatives; e.g., *A City For All* project in Barcelona, Spain. This reveals the relevance that sustainable city development and growth have in the network, ultimately aimed to empower and transform citizens (EUROCITIES, 2016). For this source, it also notorious that in general *Smart mobility* initiatives do not address issues from the other dimensions.

## [Table 2]

In Figure 4, we show information about the participation levels for each SC dimension, from the initiatives surveyed in the research literature and EUROCITIES network. In the figure charts, we first observe that *Smart governance*, which is the dimension with more participative initiatives, puts

greater emphasis on the collaboration –e.g., Anttiroiko, 2016– and discussion –e.g., Snow, 2016– levels than in the petition level –e.g., Cardullo, 2017. Regarding the research literature, after *Smart governance*, *Smart economy* and *Smart environment* are dimensions that compile a relatively high number of initiatives. With respect to *Smart mobility*, the literature reflects more initiatives at the petition and collaboration levels. This can be explained by the existence of initiatives that monitor transport data in real time where citizens receive information, but do not provide feedback (Kamilaris, 2017), and initiatives in which citizens generate data as users of specific electronic applications (Zuccalà, 2017).

In EUROCITIES network, we can observe *Smart Governance, Smart living* and *Smart people* show the highest numbers of participation initiatives. The predominance of the petition level in *Smart living* initiatives responds to initiatives in which particular groups receive assistance and help on different issues. For instance, there are tourism initiatives in which citizens receive information of cultural and leisure events (e.g. *SynAthina: Athens' community platform*), and initiatives aimed to aid and advice in a variety of aspects related to healthcare (e.g. *Cities welcome refugees - Helsinki*), education (e.g. *Creating a one-stop-shop for young people*), social inclusion (e.g. *Welcome to Sweden. The Gothenburg Language Introduction Centre*), and volunteering (e.g. *Mentoring its young people, The CO-MENT*). In *Smart governance*, the discussion level prevails, being numerous those initiatives where citizens are consulted on different issues for debate (e.g. *Gijon's new governance model*). This facilitates the generation of different networks among stakeholders, leading to the promotion of public value.

## [Figure 4]

Table 3 shows the co-occurrence matrices of the participation levels in the initiatives surveyed from the literature and EUROCITIES network. In this case, the values in the matrix diagonals represent the total numbers of initiatives having each participation level. From them, we can observe that in both data sources there is not a predominant participation level. Nonetheless, while there is a

relatively higher number of participative initiatives at the collaboration level in the literature, there are relatively more initiatives at the discussion level in the experience of the cities members of the EUROCITIES network. From the remainder values in the matrices, we also notice that in the literature, approximately half of the initiatives achieve (at least) two participation levels. This does not occur in the EUROCITIES network, where petition and collaboration barely appear together in the initiatives.

## [Table 3]

In addition to frequencies and co-occurrences, we can also analyze the achieved participation levels over the years. Hence, in Figure 5 we show the numbers of petition, discussion and collaboration participative initiatives in the last 7 years, from both the research literature (left bar chart) and EUROCITIES network (right bar chart). Whereas in the literature, the discussion and collaboration levels of participation are the most reported, the experiences of the EUROCITIES network present an evolution from the petition model (beginning), the discussion model (in the middle of the period of study), to the collaboration model (at the end of the period of study). This reflects, on the one hand, the theoretical lenses for participation models in SCs and, on the other hand, the evolution of the SCs to introduce more advanced participation models focused on citizen empowerment in the last years.

## [Figure 5]

RQ2: To what extent citizen engagement is promoted and evaluated in smart city initiatives?

To study the mechanisms for which citizens are involved in the participation processes, we focus our analysis on the *types of participation* (open-selected) and the used *participation tools*, whose scores obtained in this research can be found at Appendices A and B.

As for the types of participation, Figure 6 shows the number of analysis cases with open/selected participation for each SC dimension in both research literature (left bar chart) and EUROCITIES network (right bar chart) initiatives. For both sources, *Smart governance* and *Smart environment* are the dimensions with relatively highest percentages of open participation initiatives. The majority of

them includes citizens in decision-making tasks and promotes bottom-up processes (Castelnovo, 2016). For the remainder SC dimensions, in general, the number of open initiatives is greater than the number of selected initiatives, except for *Smart living* in EUROCITIES network, where there is a predominance of initiatives targeted to specific stakeholders, such as disadvantaged people (*Cities'* strategies against homelessness: the integrated chain approach), users of particular services (*The Youth Hub* project), business entities (*Ghent: Bridges to, on and from The Site*), and NGOs (*A City for All* project).

In the literature, *Smart mobility* has also a significant number of selected participation processes. In this case, we identified initiatives aimed to address cyclists' mobility problems (Cardullo, 2017), and provide more efficient logistic and transport management (Bresciani, 2016).

In the figure (right bar chart), we also show the evolution over time of the participation types in the last 7 years by the initiatives surveyed. It can be seen that whereas the superiority of open participation is clearer in the literature; participation initiatives in SCs of EUROCITIES network have been balanced over the years and even mainly undertaken as selected stakeholders in the 2013 and 2015 years. Nonetheless, it can be appreciated that the selected initiatives seem to have certain decreasing trend over time.

## [Figure 6]

To conclude our analysis, Table 4 shows the 10 most used participation tools in the SC initiatives surveyed from the research literature and EUROCITIES network. In both cases, ad hoc e-participation platforms and social media are among the most used tools, and represent the preferred digital platforms for citizen participation processes. Also, while in the research literature there is a predominance of computer-assisted participation solutions (mobile apps, sensors and IoT applications, software APIs, and Open Data), the majority of top participation tools in the experiences of SCs in EUROCITIES network are human-oriented (meetings, seminars/talks/lectures, social and cultural events, working/discussion groups, and exhibitions/festivals). Other tools, such as workshops and

symposiums, seem that are used in a more moderate way, but are discussed in both the research papers and EUROCITIES network case studies.

#### [Table 4]

RQ3: Are the creative cities those that most promote citizen participation and engagement?

To answer this question, we focus on the participative initiatives of the SCs in EUROCITIES network, distinguishing between "creative" cities belonging to the network Creative citizenship working group [http://www.eurocities.eu/eurocities/working\_groups/Creative-citizenship&tpl=home], and the rest of the cities, catalogued as "non-creative."

Assessing the creativeness of these two groups of cities, we considered the 2018 city rankings of the *Innovation Cities Index* [https://www.innovation-cities.com] and the *Cities in Motion Index* [http://citiesinmotion.iese.edu], which respectively use 162 and 83 indicators to rank and compare 500 and 165 cities around the world. These two rankings have a Person Correlation Coefficient of 0.784, showing a strong positive correlation between them. For this reason, we normalized and merged the two rankings into a single one. In the generated ranking, we observed that the average rank scores of non-creative and creative cities were 0.62 and 0.80, respectively; being 0 and 1 the minimum and maximum score values. We also observed that, on average, the more SC initiatives in a city, the higher its normalized ranking score, as shown in Figure 7. These results allow us to measure the creativeness of the cities as their number of participative initiatives.

## [Figure 7]

Of the 112 analysis cases identified in EUROCITIES network in the sample selection section, 48 were implemented in *non-creative cities* –in particular, 35 cities from 15 countries-, and 64 were implemented in *creative cities* –in particular, 27 cities from 14 countries. Therefore, although creative cities are less than the non-creative ones, they have developed more participative initiatives. In fact, conducting a two-tailed Mann-Whitney U test we validated with statistical significance (p-value < 0.05) that creative cities promote citizen participation more than non-creative cities, in terms of the

number of participative initiatives per city. We performed such test since the data samples did not follow a normal distribution, as stated by the Kolmogorov-Smirnov test.

Figure 8 provides more details about this issue, showing the cumulative distributions of the initiatives conducted by the cities of the two studied groups in the last 10 years and for each smart city dimension.

## [Figure 8]

In the figure, we can see that in creative cities, the number of initiatives per year has increased meaningfully since 2012 for the *Smart living*, *Smart people* and *Smart governance* dimensions, and since 2015 for the *Smart environment* dimension, whereas in non-creative cities the number of initiatives per year tends to be quite constant. In addition, in both groups of cities, the dimensions with more participative initiatives are *Smart living* and *Smart people*. For creative cities, there is also a relatively higher importance of *Smart governance* actions. *Smart mobility*, in contrast, seems to be the dimension where initiatives present less participation aspects. Finally, for the *Smart economy* and *Smart environment* dimensions, we observe opposite situations between non-creative and creative cities. In the former, economy actions present more participatory processes than environment actions, and in the latter, the situation is in the other way round.

Regarding the type of participation, Figure 9 shows the distribution among SC dimensions and evolution in the last 10 years of open and selected participation initiatives for non-creative vs. creative cities. In general, there are more open initiatives in each group of cities for all the dimensions, except in non-creative cities for *Smart living*. Interestingly, we did not identify a *Smart environment* initiative with selected participation. Moreover, in the creative cities, we observe certain increment trend on the number of open initiatives over the last years. Performing a two-tailed Mann-Whitney U test, we did not obtain statistical significant differences between creative and non-creative cities in terms of the number of open/selected initiatives.

## [Figure 9]

With regards to the level of participation, we observed that the distribution of the different participation levels was quite similar in non-creative and creative cities for all the dimensions except *Smart environment* and *Smart mobility*, where non-creative cities do have relatively low number of initiatives achieving the collaboration level, in comparison to creative cities. On the other hand, analyzing the evolution of the participation levels over time, for both non-creative and creative cities, we did not observe clear patterns in the distribution of the three levels. Again, performing a two-tailed Mann-Whitney U test, we did not obtain statistical significant differences between the two groups of cities with respect to the number and proportion of the different participation levels achieved by the SC initiatives.

Finally, we compare the participation tools used in the two groups of cities. Ad hoc e-platforms represent the most frequent tool in EUROCITIES network initiatives of cities from both groups, although they appear in greater degree in creative cities. As non-electronic tools, meetings, seminars, workshops, and social and cultural events are popular tools in both types of cities, showing again the more social focus and nature of non-creative cities of the EUROCITIES network case studies.

Creative cities, on the other hand, do have SC initiatives that make use social media, digital maps and devices, and living labs, which are barely or not used in initiatives of non-creative cities. This shows that creative cities put a stronger emphasis on technological participative solutions than non-creative cities.

## **Conclusions**

Based on an empirical study, this paper gathers interesting insights regarding the participative models of governance that are taking place in European SCs. Through a literature review analysis in the main e-government databases and the case studies presented in the EUROCITIES network, we compile a total of 149 smart city initiatives from 76 European cities categorized according to a number of variables, ranging from contextual (i.e., time) to participation-based (i.e., participation levels, types

and tools), and SC dimensions.

Findings indicate an increasing interest in citizen participation within SCs, measured as the number of related research papers and EUROCITIES network case studies published/reported per year. This growth has been more significant since 2015, which shows the current and future potential of citizen participation in the governance of smart cities. This trend would reinforce the idea that e-government models are not only having high relevance in the field of public management, but also in the democratic theory (Albert & Passmore, 2008). In fact, for a democratic polity to exist it is necessary for a participatory society to exist (Pateman, 1970) and ICTs are offering in the last years opportunities for interaction, communication and more participatory democracy (Held, 2006), thus having a great potential to strengthen the democratic aspects of governance (Anttiroiko, 2004).

Nonetheless, whereas the research literature has put more focus on smart environment initiatives, EUROCITIES network has made a higher emphasis on social issues through the smart people and smart living initiatives. This finding could reveal a difference between the need of focusing on the concept or on the goal of the SC movement. The scientific literature seems to be more focused on defining the context in which the city becomes smart, going beyond sector-specific approaches (Fernández-Anez et al., 2018), although in the light of global commitments to achieving sustainable development goals, there is a lively debate about the difficulty of linking the terms "smart city" and "sustainability" (Glasmeier & Nebiolo, 2016; Ahvenniemi et al., 2017), or even as a subsystem that remains outside the SC model as the basis and support for any urban development (Fernández-Anez et al., 2018). By contrast, the experiences have focused their efforts on sector-based initiatives and projects in one or a few specific areas (Fernández-Güell et al., 2016), mainly based on those directly linked to improving the quality of life (the main goal pursued by smart cities -Rodríguez Bolívar, 2019a-), which have led them to focus on smart people and smart living initiatives which are closer to the citizenry. Moreover, findings show that, in general, more reported European citizen participation processes have aimed to achieve higher levels of participation (discussion and collaboration) than

processes that just provide citizen information and petition functionalities. This result is a product of both the new innovative forms of participative governance models required to be implemented in smart cities —where the central role of governance in smart cities is generally acknowledged (Rodríguez Bolívar, 2015b, 2016; Fernández-Anez et al., 2018)—, and its foundations on the concept of network governance, understood as the outcomes of interactions among all actors in the public domain (Rodríguez Bolívar, 2015a, 2016; Gil-García et al., 2016).

These governance models have also been introduced into the smart projects implemented in the sample SCs, using open participation processes more than selected participation projects. This finding shows us how power structures are changing in the policy making arena within SCs. The goal of creating public value through governance models has meant a new way of understanding public management, since it has to be developed through the collaboration of stakeholders distinct than government (Stoker, 2006). This open participation at community level is not only refereed to participation in public policy and decision making, but also to service design and delivery (Millard, 2018), which helps to increase the innovation, diversity and creativity into SCs (Anttiroiko, 2016). Nonetheless, the way in which this participation is produced is different according to our selected literature review vs. empirical experiences in the sample EUROCITIES network cities. This way, although both of them highlight the use of ad-hoc e-participation platforms, findings of this research show that the citizen participation in the research literature is mainly promoted through the use of ICTs such as mobile applications, sensors and IoT devices, and Open Data.

By contrast, empirical experiences in the sample cities members of the EUROCITIES network, with the exception of ad-hoc platforms, have been mainly based on offline and face-to-face methods for citizen participation, including meetings, seminars/talks, and social and cultural events. This issue could be an expression of the need of local governments in SCs to play the leading role in all smart projects, organizing and monitoring all citizen entries and opinions, as it has been demonstrated by recent research (Rodríguez Bolívar, 2019b). One question to be solved by future research could be

which of the tools used are more effective for a truly citizen involvement into the smart city, as well as the impact of these tools on trust and confidence on local governments. Also, future research should undertake studies regarding strategies involved in the role of governments in SCs and the reasons of local governments to play these roles.

Finally, based on our previous comments, our findings demonstrate that sample creative cities, which are fewer than the sample non-creative cities, have conducted more participative initiatives, especially in the last five years. This finding was tested and found significant using the Mann-Whitney U test methodology and seems to be in the line of recent research that also suggests that a relevant commitment to SC policy initiatives, such as open participation models, is in particular positively associated to higher overall innovation rates, as well as innovation rates in high tech, ICT and IoT patents (Caragliu & Del Bo, 2018). This innovation impulse increases a city's stock of knowledge, one of the main recognized drivers of economic growth (Caragliu & Del Bo, 2018). Therefore, future research could analyze whether creative smart cities are those with a higher economic growth in the European context.

Despite previous comments, the way that citizen participation is produced in both creative and non-creative cities is the same one. Thus, our findings indicate that both groups of cities usually promote open participation models and discussion/collaboration levels are higher than the petition level for all the smart city dimensions. By contrast, creative cities put a stronger emphasis on technological participative solutions than non-creative cities. This way, in creative cities, tools such as social media, digital maps and devices, and Living Labs are commonly used, making it easier for citizens to participate in innovative cities (Foth & Hearn, 2007; Anttiroiko, 2016). Also, it helps these cities to solve urban challenges with more citizenry-centric solutions, increasing their citizens' quality of life, as prior research has demonstrated (López-Quiles & Rodríguez Bolívar, 2018). This way, future research could analyze the impact of smart projects designed and governed with the active help of technological participative solutions on the citizens' quality of life in SCs.

Furthermore, findings show that creative cities present more initiatives oriented towards smart governance, smart living and smart people dimensions. Therefore, these cities no longer focus primarily on economic objectives, but serve to strengthen ties among citizens through participation initiatives that foster social cohesion (Florida, 2003; Rodríguez Bolívar & Meijer, 2016). Nonetheless, future research should analyze additional factors that could promote citizens to be involved in SC policies and smart projects. In particular, we find interesting the consideration of the stakeholders involved in the participative initiatives and the relationships between them, the existence (or lack) and characterization of feedback from government and/or citizens in the participation processes, and the impact that participation has on the citizens' opinion, media, and government policies. Also, future studies could be focused on the problems and challenges addressed in each smart dimension, e.g., energy efficiency, resource management, and urban planning in smart environment. Finally, it could be interesting to extend this research to non-European cities, conducting a comparison between cities around the world. In brief, it is possible that our findings may be context-dependent, and more studies could help to make deeper knowledge in this issue.

## **Acknowledgements**

This work was supported by the Spanish Ministry of Economy, Industry and Competitiveness (TIN2016-80630-P), and the Spanish Ministry of Culture and Sport (CAS18/00035).

## **Author information**

**María E. Cortés-Cediel**, MSc, is a PhD student of Government and Public Administration at Universidad Complutense de Madrid. She researches citizen participation in smart cities. She can be reached at <a href="mailto:mcorte04@ucm.es">mcorte04@ucm.es</a>.

Iván Cantador, PhD, is a senior lecturer of Computer Science at Universidad Autónoma de Madrid. He researches personalized e-government services. He can be reached at <a href="mailto:ivan.cantador@uam.es">ivan.cantador@uam.es</a>. Manuel Pedro Rodríguez Bolívar, PhD, is a full professor of Accounting at Universidad de Granada. He researches smart cities, DLT technologies and e-government. He can be reached at <a href="mailto:manuelp@ugr.es">manuelp@ugr.es</a>.

## **Data Availability**

The data analyzed in this paper is publicly available at the EUROCITIES network website, <a href="http://eurocities.eu">http://eurocities.eu</a>

The data consists of descriptions, categories and metadata of smart city case studies, and do not contain any personal data or user information.

For reproducibility purposes, the authors provide the gathered data in a single SQL file at <a href="http://ir.ii.uam.es/egov">http://ir.ii.uam.es/egov</a>

#### **Software information**

To process and analyze the gathered data, the authors have implemented a number of computer programs. More specifically, the programs process both reference files in RIS and CIW formats, and the EUROCITIES database to retrieve the analyzed research papers and EUROCITIES case studies. Their code is available in a zip file at <a href="http://ir.ii.uam.es/egov">http://ir.ii.uam.es/egov</a>

The zip file contains 1) a *data folder* with the queries launched to Scopus and Web of Science, and the references obtained with such queries, and 2) a *source folder* with the implemented Java classes, being es.uam.eps.irg.smartcities.references.ReferenceManager.java the main one.

## References

- Ahvenniemi, H., Huovila, A., Pinto-Seppä, I., & Airaksinen, M. (2017). What are the differences between sustainable and smart cities? *Cities*, 60, 234-245.
- Albert, A., and Passmore, E. (2008). Public Value and Participation: A Literature Review for the Scottish Government. *Scottish Government*.
- Andrés, J., & Bonivento, H. (2009). Problemas institucionales de la participación ciudadana: Análisis conceptual y aplicación al caso colombiano. *XXII Concurso del CLAD sobre la reforma del Estado y modernización de la Administración Pública*, 1-23.
- Anttiroiko, A. V. (2004). Introduction to democratic e-governance. In *eTransformation in governance: New directions in government and politics*, 22-50.
- Anttiroiko, A. V. (2016). City-as-a-platform: The rise of participatory innovation platforms in Finnish cities. *Sustainability*, 8(9), 922.
- Artto, K., Kyrö, R., Ahola, T., Peltokorpi, A., & Sandqvist, K. (2016). The Cuckoo's Nest approach for co-creating business ecosystems in smart cities. *Technology Innovation Management Review*, 6(12): 26–37.
- Balestrini, M., Rogers, Y., Hassan, C., Creus, J., King, M., & Marshall, P. (2017). A city in common:

  A framework to orchestrate large-scale citizen engagement around urban issues. *2017 CHI*Conference on Human Factors in Computing Systems, 2282-2294.
- Barsi, B. (2018). Beyond indicators, new methods in Smart city assessment. *Smart Cities and Regional Development Journal*, 2(1), 87-99.
- Bătăgan, L. (2011). Smart cities and sustainability models. *Informatica Economică*, 15(3), 80-87.
- Bélanger, F., & Carter, L. (2008). Trust and risk in e-government adoption. *The Journal of Strategic Information Systems*, 17(2), 165-176.
- Benington, J. (2011). From private choice to public value. In *Public Value: Theory and Practice*, 31-49.

- Bifulco, F., Tregua, M., & Amitrano, C. C. (2017). Co-governing smart cities through living labs. Top evidences from EU. *Transylvanian Review of Administrative Sciences*, 50, 21–37.
- Bonsón, E., Torres, L., Royo, S., & Flores, F. (2012). Local e-government 2.0: Social media and corporate transparency in municipalities. *Government Information Quarterly*, 29(2), 123-132.
- Boukhris, I., Ayachi, R., Elouedi, Z., Mellouli, S., & Amor, N. Ben. (2016). Decision Model for Policy Makers in the Context of Citizens Engagement: Application on Participatory Budgeting. Social Science Computer Review, 34(6), 740–756.
- Bovaird, T. (2007). Beyond engagement and participation: User and community coproduction of public services. Public Administration Review, 67(5), 846–860. Calzada, I. (2016). (Un) Plugging Smart Cities with urban transformations: towards multi-stakeholder city-regional complex urbanity? *Revista de Estudios Urbanos y Ciencias Sociales*, 6(2), 25-45.
- Calzada, I. (2018). (Smart) Citizens from Data Providers to Decision-Makers? The Case Study of Barcelona. *Sustainability*, 10(9), 3252.
- Calzada, I., & Cobo, C. (2015). Unplugging: Deconstructing the Smart City. *Journal of Urban Technology*, 22(1): 23–43.
- Cantador, I., Bellogín, A., Cortés-Cediel, M. E., & Gil, O. (2017). Personalized recommendations in e-participation: Offline experiments for the 'Decide Madrid' platform. *1st Workshop on Recommender Systems for Citizens*, art. 5.
- Caragliu, A., & Del Bo, C. F. (2018). Smart innovative cities: The impact of Smart City policies on urban innovation. In *Technological Forecasting and Social Change*.
- Cardullo, P., & Kitchin, R. (2017). Living Labs, vacancy, and gentrification. SocArXiv, 16 Mar. 2017. Web.
- Castelnovo, W. (2016). Co-production makes cities smarter: citizens' participation in smart city initiatives. In *Co-production in the Public Sector*, 97-117.
- Castelnovo, W., Misuraca, G., & Savoldelli, A. (2015). Smart Cities Governance: The Need for a

- Holistic Approach to Assessing Urban Participatory Policy Making. *Social Science Computer Review*, 34(6), 724-739.
- Centre for Cities (2014). What does it mean to be a smart city?

  http://www.centreforcities.org/blog/what-does-it-mean-to-be-a-smart-city (December 2014)
- Chourabi, H., Nam, T., Walker, S., Gil-Garcia, J. R., Mellouli, S., Nahon, K., ... & Scholl, H. J. (2012). Understanding smart cities: An integrative framework. *45th Hawaii International Conference on System Sciences*, 2289-2297.
- Cropf, R. A., & Benton, M. (2019). Towards a working model of e-Participation in Smart Cities: What the research suggests. In *E-Participation in Smart Cities: Technologies and Models of Governance for Citizen Engagement*, 99-121.
- Dameri, R. P. (2014). Comparing Smart and Digital City: Initiatives and Strategies in Amsterdam and Genoa. Are They Digital and/or Smart? In *Smart City*, 45-88.
- Dameri, R. P., & Benevolo, C. (2016). Governing Smart Cities: An Empirical Analysis. *Social Science Computer Review*, 34(6), 693–707.
- Deligiannidou, A., Amaxilatis, D., Mylonas, G., & Theodoridis, E. (2017). Knowledge co-creation in the OrganiCity: Data annotation with Jamaica. *3rd IEEE World Forum on Internet of Things*, 717–722.
- Dimitriu, M. (2008). Bringing citizens closer to public administration. Innovative ideas leading to an increased public participation within the decision making process. In *EGPA Annual Conference*, *Rotterdam*, 3-5.
- Effing, R., & Groot, B. P. (2016). Social Smart City: Introducing digital and social strategies for participatory governance in smart cities. *5th International Conference on Electronic Government and the Information Systems Perspective*, 241–252.
- EUROCITIES (2016). Eurocities Strategic Framework 2014-2020. *Towards an urban agenda for the EU*.

- European Parliament (2014). Mapping Smart Cities in the EU. *Brussels: European Parliament, Directorate General for Internal Policies*.
- Fernández-Anez, V., Fernández-Güell, J. M., & Giffinger, R. (2018). Smart City implementation and discourses: An integrated conceptual model. The case of Vienna. *Cities*, 78: 4-16.
- Fernández-Güell, J. M., Collado-Lara, M., Guzmán-Araña, S., & Fernández-Añez, V. (2016).

  Incorporating a systemic and foresight approach into smart city initiatives: The case of Spanish cities. *Journal of Urban Technology*, 23(3): 43-67.
- Florida, R. (2003). Cities and the creative class. City & Community, 2(1), 3-19.
- Foth, M., & Hearn, G. (2007). Networked individualism of urban residents: Discovering the communicative ecology in inner-city apartment buildings. *Information, Communication & Society*, 10(5): 749-772.
- Fung, A. (2006). Varieties of participation in complex governance. *Public Administration Review*, 66: 66-75.
- García-Fuentes, M. A., & Torre, C. D. (2017). Towards smarter and more sustainable cities: The Remourban Model. *Entrepreneurship and Sustainability Issues*, 4(3): 328-338.
- Giffinger, R., Fertner, C., Kramar, H., & Meijers, E. (2007). City-ranking of European medium-sized cities. *Centre of Regional Science at the Vienna University of Technology*.
- Gil-García, J. R., Pardo, T. A., & Nam, T. (2016). A comprehensive view of the 21st century city:

  Smartness as technologies and innovation in urban contexts. *Smarter as the new urban agenda*, 1-19.
- Gil, O, Cortés-Cediel, M.E & Cantador, I, (2019). Citizen participation and The Rise of Digital Media Platforms in Smart Governance and Smart Cities. *International Journal of E-Planning Research* 8(1).
- Glasmeier, A., & Nebiolo, M. (2016). Thinking about smart cities: The travels of a policy idea that promises a great deal, but so far has delivered modest results. *Sustainability*, 8(11): 1122.

- Goodhart M., Fung A., Gauri V., et al. (2012) Democratic Imperatives: Innovations in Rights, Participation, and Economic Citizenship. *American Political Science Association*.
- Grimes, C., Sakurai, M., Latinos, V., & Majchrzak, T. A. (2017). Co-creating communication approaches for resilient cities in Europe: The case of the EU project smart mature resilience. *14th International Conference on Information Systems for Crisis Response and Management*, 353–362.
- Gutiérrez, V., Theodoridis, E., Mylonas, G., et al. (2016). Co-creating the cities of the future. *Sensors*, 16(11): 1971.
- Heitlinger, S., & Comber, R. (2018). Design for the Right to the Smart City in More-than-Human Worlds. arXiv preprint arXiv:1803.10530.
- Held, D. (2006). Models of democracy. Stanford University Press.
- Hemment, D., & Townsend, A. (Eds.) (2013). Smart Citizens. FutureEverything.
- Hosio, S., Goncalves, J., & Kukka, H. (2014). Situated engagement and virtual services in a smart city. 7th IEEE International Conference on Service-Oriented Computing and Applications, 328–331.
- Ielite, I., Olevsky, G., & Safiulins, T. (2015). Identification and prioritization of stakeholders in the planning process of sustainable development of the smart city. *7th IEEE International Conference on Intelligent Computing and Information Systems*, 251–257.
- Kamilaris, A., & Ostermann, F. (2018). Geospatial analysis and the internet of things. *ISPRS International Journal of Geo-information*, 7(7): 269.
- Kingston, R. (2002). Web-based PPGIS in the United Kingdom. *Community Participation and Geographical Information Systems*, 127-138.
- Kresin, F. (2017). Smart cities value their smart citizens. *Urban Europe: Fifty tales of the city*, 181-186.
- Linders, D. (2012). From e-government to we-government: Defining a typology for citizen coproduction in the age of social media. Government Information Quarterly, 29(4), 446–454.

- López-de-Ipiña, D., Misikangas, P., Emaldi, M., Aguilera, U., Dragic, D., & Sillaurren, S. (2018)

  Empowering citizens into co-creators of demand driven public services. *2018 Big Data Analytics,*Data Mining and Computacional Intelligence, 162.
- López-Quiles, J. M., & Rodríguez Bolívar, M. P. (2018). Smart technologies for smart governments:

  A review of technological tools in smart cities. *Smart Technologies for Smart Governments*, 1-18.
- Lund D. H. (2018) Co-Creation in Urban Governance: From Inclusion to Innovation. Scandinavian *Journal of Public Administration*, 22:3–17.
- Meijer, A. (2016). International Journal of Public Sector Management Coproduction as a structural transformation of the public sector. *International Journal of Public Sector Management*, 29(6), 596–611.
- Meijer, A., & Rodríguez Bolívar, M. P. (2016). Governing the smart city: a review of the literature on smart urban governance. *International Review of Administrative Sciences*, 82(2), 392-408.
- Meiling, S., Purnomo, D., Shiraishi, J. A., Fischer, M., & Schmidt, T. C. (2018). MONICA in Hamburg: Towards Large-Scale IoT Deployments in a Smart City.
- Melendreras-Ruiz, R., & Ángel J. García-Collado (2013). MOBISEC: An European experience directed towards improving cities through citizen participation. 2013 International Conference on New Concepts in Smart Cities.
- Millard, J. (2018). Open governance systems: Doing more with more. *Government Information Quarterly*, 35(4), Supplement, S77-S87.
- Mostashari, A., & Sussman, J. M. (2009). A framework for analysis, design and management of complex large-scale interconnected open sociotechnological systems. *International Journal of Decision Support System Technology*, 1(2): 53-68.
- Mulder, I. (2014). Sociable smart cities: Rethinking our future through co-creative partnerships. *2nd International Conference on Distributed, Ambient, and Pervasive Interactions*, 566–574.
- Mulder, I. (2015). Opening up: Towards a sociable smart city. Citizen's Right to the Digital City, 161-

- Nam, T., & Pardo, T. A. (2011). Conceptualizing smart city with dimensions of technology, people, and institutions. *12th Annual International Digital Government Research Conference on Digital Government*, 282-291.
- Nesti, G. (2018). Defining and assessing the transformational nature of smart city governance: Insights from four European cases. *International Review of Administrative Sciences*.
- Newig, J., Challies, E., Jager, N. W., Kochskaemper, E., & Adzersen, A. (2018). The environmental performance of participatory and collaborative governance: a framework of causal mechanisms. *Policy Studies Journal*, 46(2): 269-297.
- Newton, K., & Geissel, B. (Eds.). (2012). Evaluating democratic innovations: Curing the democratic malaise?
- OECD (2001). Citizens as Partners OECD Handbook on Information, Consultation and Public Participation in Policy-making.
- Oliveira, A., Campolargo, M., & Martins, M. (2014). Human smart cities: A human-centric model aiming at the wellbeing and quality of life of citizens. *e-Challenges 2014 Conference*, 1-8.
- Pateman, C. (1970). Participation and democratic theory.
- Patsakis, C., Laird, P., Clear, M., Bouroche, M., & Solanas, A. (2015). Interoperable privacy-aware e-participation within smart cities. *Computer*, 48(1): 52-58.
- Pétercsák, R., Maccani, G., GiovanniMaccani, C. K., nuimie, B. D., Helfert, M., & Connolly, N. (2016). Enabling Factors for Smart Cities: A Case Study. 2016 International Conference on Information Systems, 1-10.
- Praharaj, S., Han, J. H., & Hawken, S. (2017). Innovative civic engagement and digital urban infrastructure: Lessons from 100 smart cities mission in India. *Procedia Engineering*, 180: 1423-1432.
- Pratchett, L. (1999). New fashions in public participation: towards greater democracy? *Parliamentary*

- Affairs, 52(4), 616-633.
- Primus, N., Effing, R., Groot, B., Veenstra, M., & de Vries, S. (2018). Innovative Public Participation in the Twenty-first Century: Assessing Initiatives with the I-Participation Index Based on Cases from Municipalities in the Netherlands. *EGOV-CeDEM-ePart* 2018, 101.
- Robert, J., Kubler, S., Kolbe, N., Cerioni, A., Gastaud, E., & Främling, K. (2017). Open IoT ecosystem for enhanced interoperability in smart cities-example of métropole de Lyon. *Sensors*, 17(2): 1.21.
- Rodríguez Bolívar M. P. (2015b) Smart Cities: Big Cities, Complex Governance?
- Rodríguez Bolívar, M. P. (2015a). Policy makers' perceptions on the transformational effect of Web 2.0 technologies on public services delivery. *Electronic Commerce Research*, 1-28.
- Rodríguez Bolívar, M. P. (2016). Characterizing the role of governments in smart cities: A literature review. *Smarter as the new urban agenda*, 49-71.
- Rodríguez Bolívar, M. P. (2018a). Governance models and outcomes to foster public value creation in smart cities. *Scienze Regionali*, 17(1): 57-80.
- Rodríguez Bolívar, M. P. (2018b). Creative Citizenship: The new wave for Collaborative

  Environments in Smart Cities. *Academia, Revista Latino-Americana de Administración*, 31(1): 1-31.
- Rodríguez Bolívar, M. P. (2018c). Governance models and outcomes to foster public value creation in smart cities. *Scienze Regionali, Italian Journal of Regional Science*, 1/2018, 57-80.
- Rodríguez Bolívar, M. P. (2019a). In the search for the 'Smart' Source of the Perception of Quality of Life in European Smart Cities. *52nd Hawaii International Conference on System Sciences*.
- Rodríguez Bolívar, M. P. (2019b). Governance in Smart Cities: A Comparison of Practitioners'

  Perceptions and Prior Research. *Smart Cities and Smart Spaces: Concepts, Methodologies, Tools, and Applications*, 1688-1707.
- Rodríguez Bolívar, M. P. & Meijer, A. J. (2016). Smart Governance: Using a Literature Review and

- Empirical Analysis to Build a Research Model. Social Science Computer Review, 34(6), 673–69.
- Santana, E. F. Z., Chaves, A. P., Gerosa, M. A., Kon, F., & Milojicic, D. S. (2018). Software platforms for smart cities: Concepts, requirements, challenges, and a unified reference architecture. *ACM Computing Surveys*, 50(6): 78.
- Scholten, H. (2017). Geocraft as a Means to Support the Development of Smart Cities, Getting the People of the Place Involved-Youth Included. *Quality Innovation Prosperity*, 21(1): 119-150.
- Simonofski, A., Snoeck, M., Vanderose, B., Crompvoets, J., & Habra, N. (2017). Reexamining e-participation: Systematic literature review on citizen participation in e-government service delivery.
- Singh, S. (2015). E-Governance State-of-the-Art Survey: Stuttgart, Germany. *E-Governance for Smart Cities*, 47-64.
- Snow, C. C., Håkonsson, D. D., & Obel, B. (2016). A smart city is a collaborative community: Lessons from Smart Aarhus. *California Management Review*, 59(1): 92–108.
- Stoker, G. (2006). Public value management: a new narrative for networked governance? *The American Review of Public Administration*, 36(1), 41-57.
- Torfing, J. (2012). Interactive governance: Advancing the paradigm.
- Trivellato, B. (2017). How can 'smart' also be socially sustainable? Insights from the case of Milan. *European Urban and Regional Studies*, 24(4): 337–351.
- Van Kranenburg, R., Stembert, N., Moreno, M. V., Skarmeta, A. F., López, C., Elicegui, I., & Sánchez, L. (2014). Co-creation as the Key to a public, thriving, inclusive and meaningful EU IoT. International Conference on Ubiquitous Computing and Ambient Intelligence, 396-403.
- Vicini, S., Bellini, S., & Sanna, A. (2012a). The City of the Future Living Lab. *International Journal of Automation and Smart Technology*, 2: 201–208.
- Vicini, S., Sanna, A., & Bellini, S. (2012b). A living lab for internet of things vending machines.

  International Conference on the Impact of Virtual, Remote, and Real Logistics Labs, 35–43.

- Vinci, B., Tonacci, A., Caudai, C., Rosa, P. D., Nencini, L., & Pratali, L. (2017). The SENSEable Pisa project: Citizen-participation in monitoring acoustic climate of Mediterranean city centers. *CLEAN Soil, Air, Water*, 45.
- Wilke, G., & Portmann, E. (2016). Granular computing as a basis of human–data interaction: A cognitive cities use case. *Granular Computing*, 1(3), 181-197.
- William, C., Webster, R., & Leleux, C. (2018). Smart governance: Opportunities for technologically-mediated citizen co-production. *Information Polity*, 23(1), 95–110.
- Williams, I., & Shearer, H. (2011). Appraising public value: Past, present and futures. *Public Administration*, 89(4): 1367-1384.
- Yan, Z., Guo, X., Lee, M. K., & Vogel, D. R. (2013). A conceptual model of technology features and technostress in telemedicine communication. *Information Technology & People*, 26(3): 283-297.
- Zheng, Y., Schachter, H. L., & Holzer, M. (2014). The impact of government form on e-participation:

  A study of New Jersey municipalities. *Government Information Quarterly*, 31(4), 653-659.
- Zolotov, M. N., Oliveira, T., Cruz-Jesus, F., & Martins, J. (2018, March). Satisfaction with e-participation: A Model from the Citizen's Perspective, Expectations, and Affective Ties to the Place. *World Conference on Information Systems and Technologies*, 1049-1059.
- Zuccalà, M., & Verga, E. S. (2017). Enabling energy smart cities through urban sharing ecosystems. *Energy Procedia*, 111: 826-835.

## Appendix A. Smart city initiatives surveyed from the research literature

Initiative	Reference	City	Country	Dimenions	Participation levels	n Participation types	Participation tools
ELLIOT project	Vicini et al., 2012	Milan	Italy	ECO	D	S	DIG
The Alliance for Internet of Things Innovation (AIOTI)	Robert et al., 2017	Lyon	France	ECO	С	S	EPLT, LAB
he Cuckoo's Nest approach	Artto et al., 2016	Helsinki	Finland	ECO	P, D	0	WS
taniemi Metro Centre (The Cuckoo's Nest approach)	Artto et al., 2016	Helsinki	Finland	ECO	P, D	0	WS
uskeasuo Health Park (The Cuckoo's Nest approach)		Helsinki	Finland	ECO	P, D	0	WS
ampbusters project	Balestrini et al., 2017	Bristol	UK	EW	D	0	WS, SM, DIG
ublin Beta	Cardullo & Kitchin, 2017	Dublin	Ireland	EW	P, D	0	EPLT, SM
ix-Your-Street	Cardullo & Kitchin, 2017	Dublin	Ireland	EW	P, D	0	EPLT, APP, SM
mart Kalasatama	Anttiroiko, 2016	Helsinki	Finland	EW	P. D. C	0	EPLT, LAB
mart Mature project	Grimes et al., 2017	Glasgow	UK	ENV	P, D, C	S	EPLT .
OCIOTAL project	Van Kranenburg et al., 2014	Novi Sad	Serbia	ENV	1,5,0	S	
ublin's Silicon Docks	Pétercsák et al., 2016	Dublin	Ireland	EW	– P, D, C	0	- EPLT
uarto Gardening	Trivellato, 2017	Milan	Italy	EW	P, D, C	0	EPLT
ne SENSEable Pisa project	Vinci et al., 2017	Pisa	Italy	EW	P, C	0	SNSR, EPLT, SM
EMOURBAN	García-Fuentes & Torre, 2017	Valladolid, Nottingham	Spain, UK	FNV	C	s	ONOT, ELT, ON
eocraft	Scholten, 2017	Amsterdam	Netherlands	EW	C, D	0	- EPLT, GAME
ir Singel	Mulder, 2015	Rotterdam	Netherlands	EW	D, D	0	MEET, SM
mart Mobility Hub	Cardullo & Kitchin, 2017	Dublin	Ireland	MOB	P	s	LAB
oklaamo	Anttiroiko, 2016	Tampere	Finland	MOB	C	S	LAB, EPLT
OBISEC	Melendreras-Ruiz & García-Collado, 2013		Spain, Bulgaria	MOB	P. C	0	GAME, APP
ravel Planner	Kamilaris & Ostermann, 2017	Aarhus	Denmark	MOB	C C	S	SNSR, EPLT, APP
ravel Hanner haring Cities	Zuccalà & Verga, 2016	Milan	Italy	MOB	С	0	EPLT, APP, SNSR, SM
ternet Week	Snow et al., 2016	Aarhus	italy Denmark	GOV	D. C	0	EPLT, APP, SNSR, SW
arthus Open Data	Snow et al., 2016	Aarhus	Denmark	GOV	D, C P	0	OD. DB. EPLT
·	Cardullo & Kitchin, 2017			GOV	D, C	s	- ' '
og		Dublin	Ireland	GOV	D, C	0	EPLT, SM, DIG EPLT
oding for Ireland	Cardullo & Kitchin, 2017	Dublin	Ireland	GOV	D, C D	0	
vic ublinked	Cardullo & Kitchin, 2017	Dublin	Ireland		P		EPLT, SM
	Cardullo & Kitchin, 2017	Dublin	Ireland	GOV		0	OD, DB
elsinki Region Infoshare (HRI)	Anttiroiko, 2016	Helsinki	Finland	GOV	P, C	0	LAB, EPLT, API, APP
pen Ahjo, Helsinki Loves Developers	Anttiroiko, 2016	Helsinki	Finland	GOV	C C	s	LAB, EPLT, API, APP
pen Finland Challenge	Anttiroiko, 2016	Helsinki	Finland	GOV			LAB, GAME, EPLT
itySDK	Anttiroiko, 2016	Helsinki	Finland	GOV	С	0	LAB, API, APP, DB
LCENT	Anttiroiko, 2016	Helsinki	Finland	GOV	С	0	LAB, LAB, APP, API, DB
pen Tampere	Anttiroiko, 2016	Tampere	Finland	GOV	С	S	LAB, GAME, APP, API, DB
lano per Scelta	Trivellato, 2017	Milan	Italy	GOV	P, D	0	EPLT
alk London	Praharaj et al., 2017	London	UK	GOV	P, D	0	
rganiCity	Deligiannidou et al., 2017	Aarhus, London	Denmark, UK	GOV	P, D, C	0	EPLT, API, APP
ecide Madrid	Cantador et al., 2017	Madrid	Spain	GOV	D, C	0	EPLT
pen Urban Service Network	Hosio et al., 2014	Oulu	Finland	GOV	D, C	0	EPLT, API
pplab	Mulder, 2014	Rotterdam	Netherlands	GOV	С	0	EPLT, APP, OD, SM
pen Data Portal	Effing & Groot, 2016	Berlin	Germany	GOV	С	0	EPLT
etri Reykjavk (Better Reykjavik)	Effing & Groot, 2016	Reykjavik	Iceland	GOV	P, D	0	EPLT
etter Reikjavík	Gil et al., 2019	Reykjavik	Iceland	GOV	D, C	0	EPLT, SM
rganiCity	Gutiérrez et al., 2016	London, Aarhus	UK, Denmark	GOV	P, D, C	0	EPLT, API, APP
eLive project	López de Ipiña et al., 2018	Bilbao, Novi Sad, Helsinki	Spain, Serbia, Finland		D	0	EPLT, APP, API
ONICA project	Meiling et al., 2018	Hamburg	Germany	LIV	С	S	SNSR, EPLT, APP, DIG
uarto Food Club	Trivellato, 2017	Milan	Italy	PEO	С	S	HUM
okk1	Castelnovo, 2016	Aarhus	Denmark	PEO	P, C	0	DIG, HUB
ma Tesoma	Anttiroiko, 2016	Tampere	Finland	ENV, GOV	С	S	LAB, EPLT
nsterdam living lab	Bifulco et al., 2017	Amsterdam	Netherlands	ECO, ENV, GOV, MOB, LIV, PEO	P, D, C	O, S	EPLT, LAB, SM, APP
@Barcelona district	Bifulco et al., 2017	Barcelona	Spain	ECO, ENV, LIV	P, D, C	0	EPLT
ow dsourcing urban sustainability governance	Castelnovo, 2016	Ghent	Belgium	ENV, GOV, LIV	P, D, C	0	EPLT, LAB, SM, APP
nsterdam Smart City Platform (ASCP)	Nesti, 2018	Amsterdam	Netherlands	ECO, ENV, GOV, MOB, PEO	P, D, C	0	EPLT, SM
e Media@Komm project	Singh, 2015	Stuttgart	Germany	ECO, PEO	P, D, C	0	EPLT, DEB
Neighbourhood project	Oliveira et al., 2015	Lisbon, Milan, Birmingham	Portugal, Italy, UK	GOV, PEO	P, D, C	0	GAME, LAB, EPLT
EAP, Sustainable Energy Action Plans	lelite et al., 2015	Riga	Latvia	ENV, GOV	P, D, C	0	EPLT, MEET, SURV, GRO, WS, DE
vings Labs Rotterdam	Mulder, 2015	Rotterdam	Netherlands	ENV, MOB	С	S	LAB

# Appendix B. Smart city initiatives surveyed from EUROCITIES network

		_			Participation	Participation	Participation
Initiative	Year	City	Country	Dim enions ECO	levels	types O	tools LECT, GRO
Brussels Regional Programme for a Circular Economy Tampere Demola co-creation centre	2016	Brussels Tampere	Belgium Finland	ECO		s	LECI, GRO
New Life for Marketplaces	2014		Italy	ECO		s	EPLT. MEET
Brainport Endhoven		Endhoven	Netherlands	ECO		s	
Creative Mikser – networking meetings for creative entrepreneurs	2011	Warsaw	Poland	ECO	P, D	0	EPLT
Ljubljana's RogLab model		Ljubljana	Slovenia	ECO		S	WS, DAY, ART, GAME, EXH, LECT
Connecting SMEs and big business	2009	Gijon	Spain	ECO ECO		s o	EPLT
Brighton & Hove reuse system for furniture and equipment Grondstoffen Collectief Almere		Brighton Almere	UK Netherlands	ECO, ENV	-, -	0	- EPLT
Tampere - from linear to circular bioeconomy		Tampere	Finland	ECO, GOV		0	-
Cities supporting entrepreneurship and small businesses: Co-operative Glasgow	2013	Glasgow	UK	ECO, GOV	C	s	<b>EPLT</b>
The City as a Commons: Regulation on collaboration between citizens and the city	2012	Bologna	Italy	ECO, GOV, LIV, PEO	С	0	LAB, EPLT, WS, SM
Action plan 'Social City' Dormund	2008	Dortmund	Germany	ECO, LIV, PEO	D	0	MEET
Munich creates nucleus for circular economy		Munich	Germany	ECO, PEO		0	EPLT, SM, MEET
Gothenburg's entrepreneurial hub Glasgow Ethnic Entrepreneurship Programme		Gothenburg Glasgow	Sweden UK	ECO, PEO ECO, PEO		s s	-
Ostend Velodroom, revitalising a skatespot	2015	Ostend	Belgium	ENV		0	EPLT MEET
INURDECO – Integrative Urban Development Concept - Hiukkavaara - Sustainable		Oulu	Finland	BW		0	LAB, GAME, SURV, SM, DIG, WS,
Northern Winter City	2016		Finland			0	DAY, EVNT, EPLT EPLT, MEET
Tampere creates circular bioeconomy hub  Lille promotes circular economy construction	2016		France	EW/		0	EPLI, MEEI
The Mil Island		Bydgoszcz	Poland	ENV		0	MEET
Gothenburg's 'Smart map'	2016	Gothenburg	Sweden	EW		0	EPLT, SM, DIG
Gothenburg promotes sustainable consumption	2016		Sweden	EW	С	0	EPLT, DIG
Edinburgh in Bloom	2010	Edinburgh	UK	EW	P, D, C	0	EPLT, GRO, SM, APP
Can local aspirations change the world?	-	Nantes	France	EW, GOV	P, D	-	-
Digital 3D modelling of Rennes Metropole	2018	Rennes	France	ENV, GOV		0	EPLT
Sustainability street by street		The Hague	Netherlands Netherlands	ENV, GOV		0	- EDIT CDO CM
Free State of Amsterdam  Munich develops flagship smart city district	2009	Amsterdam Lvon, Vienna, Munich	Netherlands France, Austria, Germany	ENV, GOV, LIV ENV, GOV, MOB		0	EPLT, GRO, SM EPLT, SNSR
Masterplan Energy Transition Dortmund	2016		Germany	ENV, GOV, MOB ENV, LIV		0	EPLT, WS, MEET
Energy efficiency through participation	2011	Malaga	Spain	ENV, LIV, PEO		0	EPLT, MEET
Cycle Superhighways	2012	Copenhagen	Denmark	ENV, MOB	P, D	0	EPLT, APP
Antw erp participatory budgeting	2014	Antw erp	Belgium	GOV		0	EPLT
Can local aspirations change the world?	-	Antwerp	Belgium	GOV	P, D	-	-
Ghent: Citizens' Budget: co-creation in practice	2016		Belgium	GOV		0	EPLT, SM, MEET
Come out of your shell  La fabrique citoyenne - The citizen factory		Ostend Rennes	Belgium France	GOV		0	EPLT, SM, MEET EPLT MEET
SynAthina: Athens' community platform		Athens	Greece	GOV		0	EPLT, MEET
Can local aspirations change the world?	-	Genova	Italy	GOV		0	-
Participatory Budget in Milan	2015	Mlan	Italy	GOV	D	0	EPLT
Gdansk openness policy	-	Gdansk	Poland	GOV	P, D	0	EPLT, SM, MEET
Ursus Social Museum	2014	Warsaw	Poland	GOV		S	MEET, DEB
Decidim.Barcelona	2015	Barcelona	Spain	GOV		0	EPLT
Can local aspirations change the world?	-	Barcelona, Madrid, Zaragoza Gion	Spain Spain	GOV	P, D D	0	EPLT EPLT, GRO
CITIZEU project: E-citizen Dialogue Flatform Gijon's new governance model	2016	.,	Spain	GOV		0	EPLT
Area C - Mian's congestion charge zone	2011	Mian	talv	GOV. MOB		0	-
Ghent Commons Transition Plan	2017	Ghent	Belgium	GOV, PEO	P, D, C	0	-
Majdan Solin!	-	Solin	Croatia	GOV, PEO	С	0	EPLT, MEET
POGON - Zagreb	2009	Zagreb	Croatia	GOV, PEO		0	ART, LECT, DEB, WS, LECT
CHAOS Method	2015		Finland	GOV, PEO		S	EPLT, GRO, SM
Shake, shape and share your city! The Labo Europe Rennes		Nancy Rennes	France France	GOV, PEO GOV, PEO		0	LAB, EPLT, WS EPLT, SM, MEET
Youth election project U18	1996		Germany	GOV, PEO		0	EPLT, MEET
OpenBorough		Amsterdam	Netherlands	GOV, PEO		0	-
Vienna's neighbourhood oasis	2015	Vienna	Austria	LIV	С	0	MEET
Creating a one-stop-shop for young people	2013	Oulu	Finland	LIV	P	S	MEET, LECT, WS, LECT, EPLT
Investing in children and their families	2013	Nantes	France	LIV		S	MEET, LECT, WS, LECT, EVNT
The 'great debate': Nantes, la Loire, and us	2014	Nantes	France	LIV		0	MEET, DEB, EPLT
SeniorNetw orks		Cologne	Germany	LIV		S	MEET, GRO, EVNT
Bologna - Incredibol  Cities' strategies against homelessness: the integrated chain approach		Bologna Rotterdam	Italy Netherlands	LIV	P	0 S	EXH, GAME, LECT, WS MEET, GRO, EVNT
Improving accessibility for people with disabilities		Ljubljana	Slovenia	LIV	P, D	S	EXH, LECT, EVNT
Welcome to Sw eden. The Gothenburg language introduction centre		Gothenburg	Sweden	LIV	P	s	MEET, GRO, EVNT
Gothenburg - Turn International		Gothenburg	Sweden	LIV	P, D	S	EPLT .
Project Filur - Stockholm	2010		Sweden	LIV		S	MEET, GRO, EVNT
Mentoring its young people, The CO-MENT (Collaborative Mentoring)	2013		UK	LIV		S	MEET, LECT, LECT, EVNT
The Youth Hub		Birmingham New castle	UK UK	LIV		s s	MEET, EVNT MEET, GRO, EVNT
Tackling unemployment at local level  Ghent: Bridges to, on and from The Site	2013		UK Belgium	LIV, PEO		s 0	MEET, GRO, EVNT MEET
Artistic involvement – a temporary society is active in a specific neighbourhood	_007	Ostend	-			0	EPLT. MEET
during 30 months to empower the neighbourhood		Ostend Helsinki	Belgium	LIV, PEO	-	-	LI LI, NECI
Cities w elcome refugees: Helsinki Shared productions		Helsinki Nantes	Finland France	LIV, PEO LIV, PEO		s o	-
Hamburg: citizen participation in refugee integration		Hamburg	Germany	LIV, PEO	P, D	s	-
Leipzig Pass		Leipzig	Germany	LIV, PEO		S	EVNT, EXH, MEET
Cities w elcome refugees: Gdansk		Gdansk	Poland	LIV, PEO	D	S	-
Beavers - Festival of Culture and Art Education		Ljubljana	Slovenia	LIV, PEO	-	0	-
A City for All		Barcelona	Spain	LIV, PEO		S	MEET, GRO, EVNT
CreArt - networking creative cities		Valladolid	Spain	LIV, PEO	P, C	S	EPLT, WS, MEET, ART, LECT
Brighton & Hove shapes future through creativity  Leeds boosts migrant support project		Brighton Leeds	UK UK	LIV, PEO LIV. PEO	c.	s s	EPLT, MEET
European Flatform on Sustainable Urban Mobility Flans	2014			MOB	-	0	EPLT EPLT
Intelligent Transport Systems Factory		Tampere	Finland	MOB		0	EPLT
Lindholmen Science Park	-	Gothenburg	Sweden	MOB	С	S	-
Assistance for independent living, Sofia	2016		Bulgaria	MOB, LIV		S	EPLT, GRO, SURV
Contact Visits Vienna	1977	Vienna	Austria	PEO		S	MEET
Cities w elcome refugees: Vienna		Vienna	Austria	PEO		S	-
Nicosia Pop Up Festival		Nicosia	Cyprus	PEO PEO		0	EPLT, SM, MEET EPLT, WS, MEET, LECT, EXH
		Dusseldorf	Germany	PEO PEO		s	L. L.I., WO, WEET, LEUT, EAH
KomKuK - linking up creatives		Leipzig	Germany				
KomKuK - linking up creatives Cities w elcome refugees: Leipzig	2015	Leipzig Athens	Germany Greece	PEO		0	-
KomKuK - linking up creatives	2015 2013				D	0 s	- EXH, EXH, GAME, LECT, WS
KomKuK - linking up creatives Cities w elcome refugees: Leipzig SynAthina	2015 2013	Athens	Greece	PEO	D C	-	EXH, EXH, GAME, LECT, WS EPLT
KomkuK - Inking up creatives Clies w elcome refugees: Leipzig SynAthina Zakin's Park, a park for the community Clies supporting e-inclusion and clitzen participation Leeds 2023 - Oulture for transformation	2015 2013 2000 - 2017	Athens Chisinau Malaga Leeds	Greece Moldova Spain UK	PEO PEO PEO PEO	D C P, D C	s 0	EPLT EPLT, SM, MEET, EVNT
Komfkul - Imking up creatives Cities welcome refugees: Leipzig SynAthina Zakir's Fark, a park for the community Cities supporting e-inclusion and citizen participation	2015 2013 2000 - 2017	Athens Chisinau Malaga	Greece Moldova Spain	PEO PEO	D C P, D C	s o	EPLT

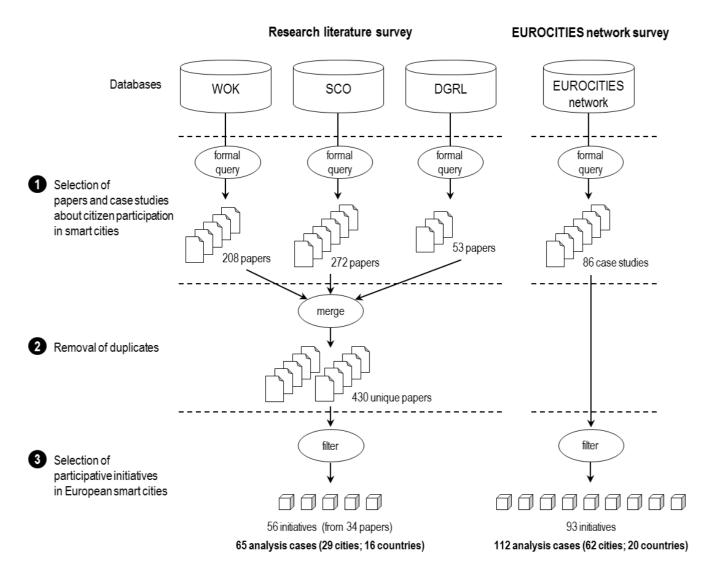
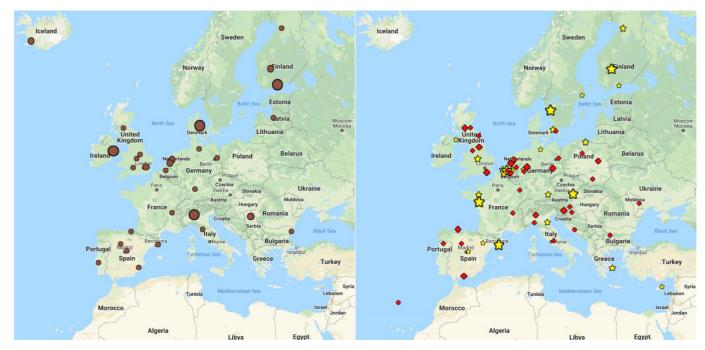
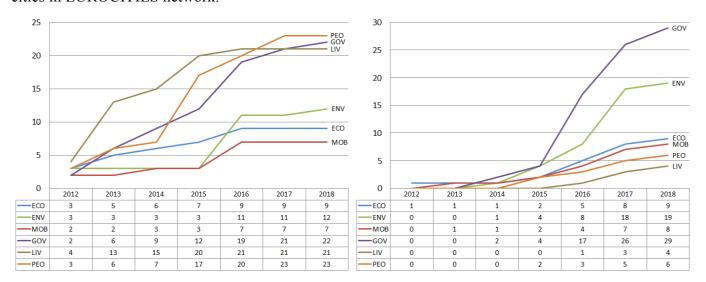


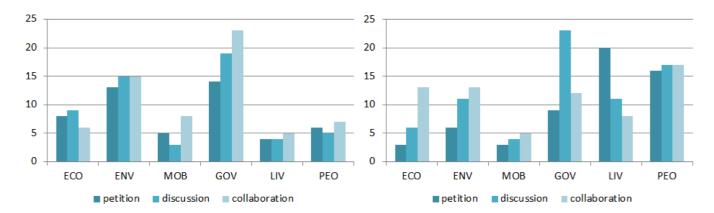
Figure 1. Followed survey methodology.



**Figure 2.** Cities where the analyzed smart city initiatives were implemented: collected only from the research literature (left) and only from EUROCITIES network website (right). The size of a marker is proportional to the number of initiatives in the corresponding city. Star markers correspond to creative cities in EUROCITIES network.



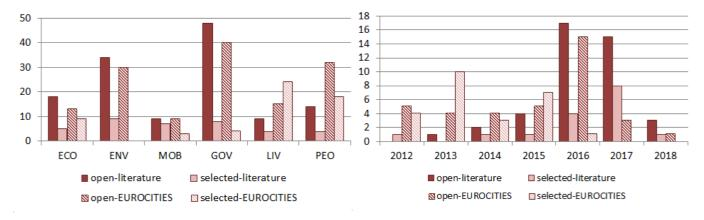
**Figure 3.** Cumulative distribution of initiatives from the research literature (left) and EUROCITIES network (right) per SC dimension and year.



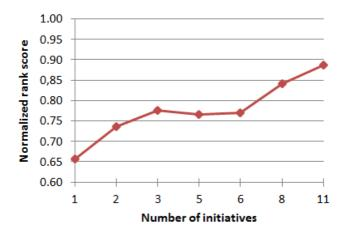
**Figure 4.** Level of participation in initiatives from research literature (left) and EUROCITIES network (right) per SC dimension.



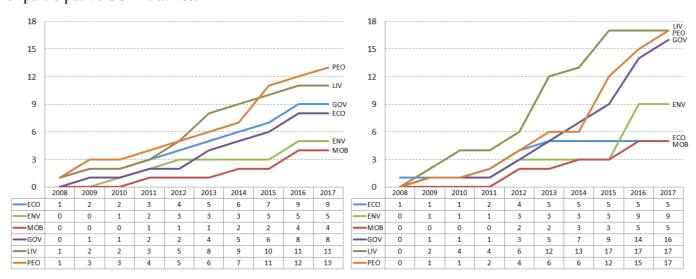
**Figure 5.** Evolution over time of the number of research literature (left) and EUROCITIES network (right) initiatives with each participation level.



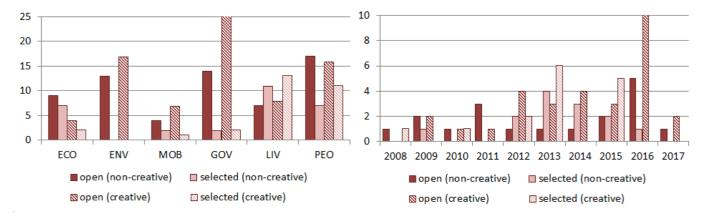
**Figure 6.** Type of participation in initiatives from research literature and EUROCITIES network per SC dimension (left) and year (right).



**Figure 7.** Average normalized rank scores of EUROCITIES network cities with respect to the number of participative SC initiatives.



**Figure 8.** Cumulative distribution of surveyed initiatives from EUROCITIES network per SC dimension and year: non-creative cities (left) vs. creative cities (right).



**Figure 9.** Type of participation in initiatives from non-creative and creative cities per SC dimension (left) and year (right).

**Table 1.** Keywords used in the formal queries to collect research papers about citizen participation.

Citizen participation keywords					
citizen* participation	digital participation	co-participation			
citizen* collaboration	electronic participation	co-design			
citizen* cooperation	e-participation	co-production			
citizen* involvement	smart participation	co-creation			
citizen* engagement	participatory innovation	co-decision			

**Table 2.** Co-occurrences of SC dimensions addressed by the initiatives from the research literature (left) and EUROCITIES network (right). The values along the matrix diagonals correspond to the numbers of initiatives addressing each dimension.

	Literature review					EUF	ROCITIE	S netwo	ork			
	ECO	ENV	MOB	GOV	LIV	PEO	ECO	ENV	MOB	GOV	LIV	PEO
ECO	9	3	2	2	2	3	16	1	0	3	2	5
ENV	-	19	3	5	3	2	-	19	4	7	3	1
MOB	-	-	8	2	1	2	-	-	10	4	1	0
GOV	-	-	_	29	2	3	-	-	-	34	2	9
LIV	-	-	-	-	4	1	-	-	-	-	32	15
PEO	-	-	-	-	-	6	-	-	-	-	-	37

**Table 3.** Co-occurrences of participation levels in the research literature (left) and EUROCITIES network (right) initiatives.

		Literature revie	W	EUROCITIES network			
	petition	discussion	collaboration	petition	discussion	collaboration	
petition	28	21	17	45	28	7	
discussion	-	33	20	-	52	12	
collaboration	-	-	40	-	-	42	

**Table 4.** Top 10 participation tools used in the research literature (left) and EUROCITIES network (right) initiatives.

tool	num. initiatives	tool	num. initiative
ad hoc e-platforms	40	ad hoc e-platforms	55
mobile apps	16	meetings	41
living labs	15	seminars/talks/lectures	16
social media	13	social and cultural events	13
software APIs	9	social media	14
datasets	5	workshops/symposiums	14
gamification	5	working/discussion groups	12
sensors - <u>loT</u>	5	exhibitions/festivals	8
workshops/symposiums	5	gamification (competitions)	4
open data	3	debates/forums	3